

BRANC Hydraulics co

Made in the Heartland of America Serving the World Engineering & Manufacturing Solutions

MS

Manual Selector Valve

Specifications:

- Rated for 3000 psi (207 bar).
- Flow rating
 - 3/4" NPT 0-30 gpm (0-113 lpm).
 - #16 SAE 0-45 gpm (0-170 lpm).
- 30-Micron filtration recommended.
- Weight
 - MS75 / MS12 5.5 lbs. (2.5 kg).
 - MS16-SAE 9 lbs. (4.1 kg).
 - Standard port sizes.
 - 3/4" NPT / #12 SAE.
 - #16 SAE (1 5/16-12) all ports.
 - Free reverse flow option (MS75 / MS12 only).





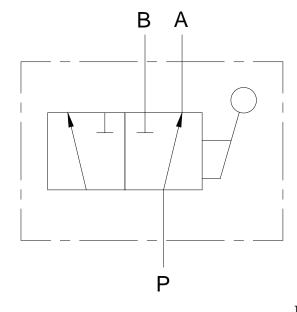








MS16-SAE OR MS75-3/4 / MS12-SAE







MATERIALS:

- High Strength Cast Iron Body (MS16-SAE)
- Cast Iron Body (MS75)
- Buna N O'Rings
- IOSSO Plated Steel Spools

FEATURES:

- PRECISION GROUND IOSSO PLATED SPOOL that assures long life.
- O'RING PORTS to eliminate leakage (MS16-SAE & MS12-SAE).
- RIGID HANDLE allows customer to shift spool smoothly.
- OPTIONAL SPRING OFFSET holds spool in one active position (P to A in offset position and 3/4" NPT & #12-SAE).

MS - GENERAL INFORMATION:

The Brand, MS two-position manual selector valves are available in two different sizes MS75 /MS12 and MS16-SAE. The MS16-SAE allows up to 45 gpm (170 lpm) out of either port and has a manual handle for effortless shifting of the spool. The MS75/ MS12 allows up to 30 gpm (113 lpm) out of either port and has a "T" grip handle for effortless push/pull shifting of the spool. The inlet is orificed to ports A and B when the spool is being shifted from port A to port B or vise versa.

MS - COMPLETE LIST OF MODEL CODES:

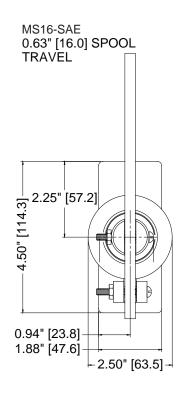
MS12-SAE	12 SAE all ports and rated for 0-30 gpm (0-113 lpm).
MS75-3/4	3/4" NPT all ports and rated for 0-30 gpm (0-113 lpm).
MS12-SO	.12 SAE all ports, rated for 0-30 gpm (0-113 lpm) and spring offset (P to A in
	offset position).
MSC12-SO	12 SAE all ports, rated for 0-30 gpm (0-113 lpm) and spring offset, with free
	reverse flow.
MSC75-SO	3/4" NPT all ports and rated for 0-30 gpm (0-113 lpm), spring offset, with
	free reverse flow.
Paint (Optional)	.(P) painted black (other colors available, consult factory), (MP)
	epoxy coating.

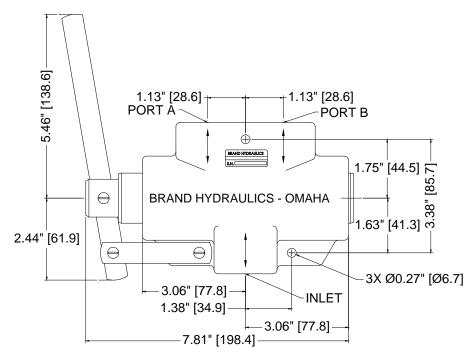
MS - COMPLETE LIST OF OPTIONS AND ACCESSORIES:

LMS-K	Seal kit for MS16-SAE valve.
MS-K	Seal kit for MS75 & MS12 valves.



DIMENSIONAL DATA: inches & [millimeters]





MS75-3/4 or MS12-SAE

0.50" [12.7] SPOOL TRAVEL

6.34" [161.1]

9.34" [8.7]

PORT B

BRAND HYD

STORY OF TRAVEL

1.58" [40.1]

PORT A

2X Ø0.27" [Ø6.7]

